# copia:capital

# select : accumulation

020 4599 6475

info@copia-capital.co.uk

Equity

## FACTSHEET

#### **Key Information**

Factsheet date 27 November 2024

Launch date 31 October 2016

Name change From Select to select: accumulation effective 23 September 2021

**Wrappers** GIA, ISA, SIPP, Offshore Bond<sup>+</sup>

Min or Max Investment None

**Realignment frequency** Every 3 months\*

Trading currency GBP

Initial Charge Nil

Management Fee 0.20% p.a.

**OCF of underlying funds** 0.12% p.a.

Transaction Cost of underlying funds 0.04% p.a. Asse

Risk Profile Equity

Gross Income Yield 2.1% p.a.

Expected Minimum Investment Term 5+ years Management Team

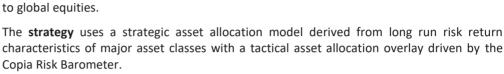
Joanne Benson Head of Investments





Pete Wasko Senior Portfolio Manager





This **approach** is for clients with a long-term investment horizon where there is need for a portfolio diversified across multiple asset classes and geographies. The portfolio risk-return characteristics assume a minimum investment term of 5 years or longer. To invest for a shorter period, advice should be sought to understand the potential impact.

The objective of Copia select: accumulation model portfolios is to provide broadly diversified

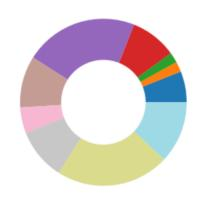
efficient portfolios that maximise returns over the long term for different levels risk relative

#### Top 10 Holdings\*\*

Description

Name	Weighting %
Fidelity Index US P Acc	22.0
Fidelity Index Emerging Markets P Acc	22.0
HSBC European Index Fund Class Acc C	10.0
Fidelity Index Japan P Acc	10.0
HSBC Pacific Index Accumulation S	9.0
Fidelity Index UK P Acc	8.0
Legal & General Global Infrastructure Index C Acc	6.0
L&G Global Small Cap Equity Index C GBP Acc	5.0
L&G UK Mid Cap Index C Inc	4.0
Legal & General Global Real Est Dividend Idx C Acc	2.0

### Asset Allocation breakdown:



- Alternatives Infrastructure: 6.00%
  Alternatives Property: 2.00%
  Cash & Equivalents: 2.00%
  Equities Asia Ex-Japan: 9.00%
  Equities EM: 22.00%
  Equities Europe: 10.00%
  Equities Global: 5.00%
  Equities Japan: 10.00%
  Equities North America: 22.00%
- Equities UK: 12.00%

#### Performance as of 31 October 2024

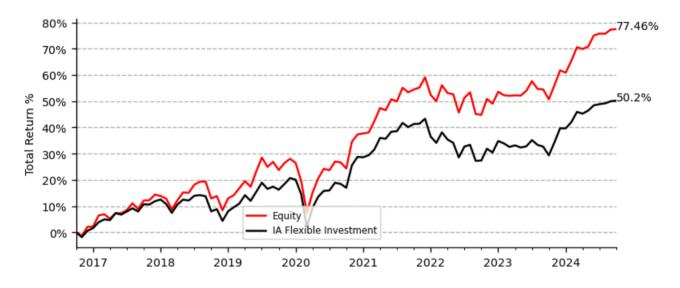
	1M Return%	3M Return%	6M Return%	1Yr Return%	3Yr Return%	5Yr Return%	Since Inception%	Ann. Vol.%
Equity	0.09	0.97	4.46	17.76	14.91	43.42	77.46	9.79
IA Flexible Investment	0.16	0.9	3.42	16.15	6.3	29.22	50.2	8.83

FF fundinfo

copia:capital

Returns based on Total return, assuming income is re-invested immediately and realigned on due dates.

#### Total return since inception:



#### **Risk:**

The model portfolio is managed by Copia Capital Management, the investment manager, to fulfil the model's investment strategy and objectives. The investment manager may make changes to the investments held without notice. Clients are agreeing to the investment model as recommended by an Adviser and may not be investing into the specific assets included in this report. The portfolio report includes the assets held at the date published. The portfolio report will be updated and made available as soon as is practicable following a change made by the investment manager.

The value of investments can fall as well as rise and are not guaranteed. Clients may get back less than originally invested. Consideration should be given to whether it is felt that the outcome of any risk assessment is accurate and advice should be sought for factors such as investment objectives, the investment term, attitude to risk, capacity for investment loss and the level of inflation.

Past performance takes into account the charges and expenses of the underlying ETFs and Funds. Other charges, such as Copia's Management Charge, platform and Adviser charges will have the effect of reducing investment performance. This illustrative document is intended for clients where advice has been given by Advisers. Figures quoted relate to the past and past performance is not a reliable indicator of future performance. Models are prepared in accordance with tolerance to risk and not client circumstances. Copia only exercises discretion in terms of the model portfolio's composition and its rebalancing so that it continues to meet its overall generic strategy and objectives; the model is not referable to any specific client. Information from given sources is taken to be reliable and accurate, which Copia cannot warrant for accuracy or completeness.

FE fundinfo (UK) Limited have supplied IA instrument Performance data to Novia Financial PLC t/a Copia Capital subject to terms and conditions. Therefore, only the agreed performance data may only be distributed, and only in a non-downloadable format via factsheets and client reports. FE fundinfo (UK) Limited will not be liable for any losses suffered by any parties, arising from improper or proper use of this performance data.

\*Realignments may take place as per manager discretion.

\*\*Best value fund share class available to Copia to be used.

\*\*\*The model performance is compared to inflation (UK CPI) as a measure for real returns.

+ Asset Allocation in the offshore bond wrapper may be significantly different to that of other wrappers as certain securities may not be available for investment.

For Adviser Use Only. © Copia Capital Management - a division of Novia Financial plc. All Rights Reserved

Copia Capital Management is a trading name of Novia Financial PIc. Novia Financial pIs is a limited company registered in England and Wales. Register Number: 06467886. Registered office: Cambridge House, Henry St, Bath, Somerset BA1 1JS. Novia Financial plc is authorised and regulated by the Financial Conduct Authority. Register Number: 481600