

ESG Portfolio Summary

August 28 2024

Portfolio Name:

Select RI 2

MSCI ESG Profile

MSCI ESG Ratings



Portfolio Select RI 2

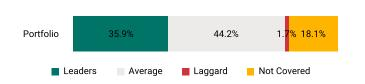
Portfolio ESG Rating Summary

Average

How the MSCI ESG Rating is calculated

	Portfolio
Weighted Avg ESG Score	6.85
ESG Quality Score	6.85
ESG Rating	А

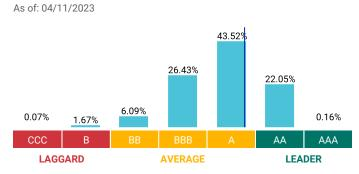
ESG Ratings Distribution




Portfolio: Select RI 2

Currency:

Distribution of MSCI ESG Fund Ratings Universe



ESG Ratings Momentum



Carbon Risk

ESG Quality
ESG Ratings

Distribution
ESG Ratings
Momentum

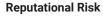
(t CO2e/\$M SALES)

High Carbon Risk

270.4

Portfolio

■ Very High ■ High ■ Moderate ■ Low ■ Very Low



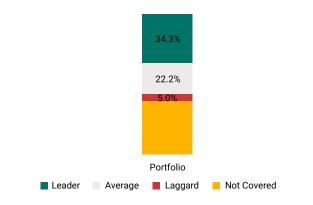
(Red Flag Controversy Exposure)

Low Reputational Risk



Governance Risk

(Global Percentile)



Portfolio: Select RI 2

Currency:

Portfolio Weight	Active Weight	ESG Quality Score	ESG Rating ESG Highlights			Reputational Risk	Governance Risk
12.50%	12.50%	7.2	AA N/A	N/A	Very High	Low	N/A
12.50%	12.50%	7.6	AA N/A	N/A	Low	Very Low	N/A
12.50%	12.50%	6.3	A N/A	N/A	Low	Very Low	N/A
12.12%	12.12%	7.7	AA N/A	N/A	Moderate	Very Low	N/A
9.44%	9.44%	6.9	A N/A	N/A	Moderate	Low	N/A
7.40%	7.40%	5.8	A N/A	N/A	High	Very Low	N/A
7.14%	7.14%	6.7	A N/A	N/A	N/A	Very Low	N/A
6.30%	6.30%	6.7	A N/A	N/A	Moderate	Low	N/A
4.08%	4.08%	6.8	A N/A	N/A	Moderate	Low	N/A
4.08%	4.08%	4.3	BB N/A	N/A	Very Low	Very Low	N/A
	Weight 12.50% 12.50% 12.50% 12.12% 9.44% 7.40% 7.14% 6.30% 4.08%	Weight Weight 12.50% 12.50% 12.50% 12.50% 12.50% 12.50% 12.12% 12.12% 9.44% 9.44% 7.40% 7.40% 7.14% 7.14% 6.30% 6.30% 4.08% 4.08%	Weight Weight Score 12.50% 12.50% 7.2 12.50% 12.50% 7.6 12.50% 12.50% 6.3 12.12% 12.12% 7.7 9.44% 9.44% 6.9 7.40% 7.40% 5.8 7.14% 7.14% 6.7 6.30% 6.30% 6.7 4.08% 4.08% 6.8	Weight Weight Score ESG Rating ESG Highlights 12.50% 12.50% 7.2 AA N/A 12.50% 12.50% 7.6 AA N/A 12.50% 12.50% 6.3 A N/A 12.12% 7.7 AA N/A 9.44% 9.44% 6.9 A N/A 7.40% 7.40% 5.8 A N/A 7.14% 7.14% 6.7 A N/A 6.30% 6.30% 6.7 A N/A 4.08% 4.08% 6.8 A N/A	Weight Weight Score ESG Rating ESG Highlights Momentum 12.50% 12.50% 7.2 AA N/A N/A 12.50% 12.50% 7.6 AA N/A N/A 12.50% 12.50% 6.3 A N/A N/A 12.12% 7.7 AA N/A N/A 9.44% 9.44% 6.9 A N/A N/A 7.40% 7.40% 5.8 A N/A N/A 7.14% 7.14% 6.7 A N/A N/A 6.30% 6.30% 6.7 A N/A N/A 4.08% 4.08% 6.8 A N/A N/A	Weight Weight Score ESG Rating ESG Highlights Momentum (T CO2E/\$M Sales) 12.50% 12.50% 7.2 AA N/A N/A Very High 12.50% 12.50% 7.6 AA N/A N/A Low 12.50% 12.50% 6.3 A N/A N/A Moderate 12.12% 7.7 AA N/A N/A Moderate 9.44% 9.44% 6.9 A N/A N/A Moderate 7.40% 7.40% 5.8 A N/A N/A N/A High 7.14% 7.14% 6.7 A N/A N/A N/A Moderate 4.08% 4.08% 6.8 A N/A N/A N/A Moderate	Weight Weight Score ESG Rating ESG Highlights Momentum (T CO2E/\$M Sales) Risk 12.50% 12.50% 7.2 AA N/A N/A Very High Low 12.50% 12.50% 7.6 AA N/A N/A Low Very Low 12.50% 12.50% 6.3 A N/A N/A Moderate Very Low 12.12% 7.7 AA N/A N/A Moderate Low 9.44% 9.44% 6.9 A N/A N/A Moderate Low 7.40% 7.40% 5.8 A N/A N/A N/A Very Low 7.14% 7.14% 6.7 A N/A N/A N/A Moderate Low 6.30% 6.30% 6.7 A N/A N/A N/A Moderate Low 4.08% 4.08% 6.8 A N/A N/A N/A Moderate Low

Market Value Coverage

	ESG Quality	Carbon Risk	Reputational Risk	Governance Risk
Select RI 2	82%	63%	100%	61%

August 28 2024 3 of 5



DEFINITIONS

ESG Quality Score measures the ability of underlying holdings to manage key medium to long-term risks and opportunities arising from environmental, social, and governance factors. It is based on MSCI ESG Ratings and is measured on a scale of 0 to 10 (worst to best). The distribution of scores is based on the universe of funds included in MSCI ESG Fund Ratings.

ESG Ratings Distribution represents the percentage of a portfolio's market value coming from holdings classified as ESG Ratings Leaders (AAA and AA), Average (A, BBB, and BB), and Laggards (B and CCC).

ESG Ratings Momentum represents the percentage of a portfolio's market value coming from holdings that have had an ESG Ratings upgrade, and those with a downgrade, since their previous ESG Rating assessment.

Carbon Risk measures exposure to carbon intensive companies. It is based on MSCI CarbonMetrics, and is calculated as the portfolio weighted average of issuer carbon intensity. At the issuer level, Carbon Intensity is the ratio of annual scope 1 and 2 carbon emissions to annual revenue. Carbon Risk is categorized as Very Low (0 to <15), Low (15 to <70), Moderate (70 to <250), High (250 to <525), and Very High (>=525).

Reputational Risk represents the percentage of a portfolio's market value coming from holdings that are facing Very Severe ongoing controversies with the company's direct involvement. Controversies may be related to the environment, customers, human rights, labor rights or governance, in accordance with the MSCI ESG Controversies methodology. Portfolio level Reputational Risk is categorized as Very Low (0%), Low (>0% to <1%), Moderate (1% to <5%), High (5% to <10%), and Very High (>=10%).

Governance Risk represents the percentage of a portfolio's market value coming from holdings classified as Governance Leaders (global percentile of 76-100%), Average (26-75%), and Laggards (0-25%).

DISCLAIMER

The information contained herein (the "Information") may not be reproduced or redisseminated in whole or in part without prior written permission from MSCI ESG Research. The Information may not be used to verify or correct other data, to create any derivative works, to create indexes, risk models, or analytics, or in connection with issuing, offering, sponsoring, managing or marketing any securities, portfolios, financial products or other investment vehicles. Historical data and analysis should not be taken as an indication or guarantee of any future performance, analysis, forecast or prediction. MSCI ESG Research is provided by MSCI Inc.'s subsidiary, MSCI ESG Research LLC, a Registered Investment Adviser under the Investment Advisers and Exchange Commission or any other regulatory body. None of the Information or MSCI index or other product or service constitutes and Exchange Commission or any other regulatory body. None of the Information or MSCI index or other product or service constitutes an offer to buy or sell, or a promotion or recommendation of, any security, financial instrument or product or trading strategy. Further, none of the Information is intended to constitute investment advice or a recommendation to make (or refrain from making) any kind of investment decision and may not be relied on as such. The Information is provided "as is" and the user of the Information assumes the entire risk of any use it may make or permit to be made of the Information. NONE OF MSCI INC. OR ANY OF ITS SUBSIDIARIES OR ITS OR THEIR DIRECT OR INDIRECT SUPPLIERS OR ANY THIRD PARTY INVOLVED IN THE MAKING OR COMPILING OF THE INFORMATION PROVIDER") MAKES ANY WARRANTIES OR REPRESENTATIONS AND, TO THE MAXIMUM EXTENT PERMITTED BY LAW, EACH INFORMATION PROVIDER HEREBY EXPRESSLY DISCLAIMS ALL IMPLIED WARRANTIES, INCLUDING WARRANTIES, OF THE INFORMATION FOR ANY DIRECT, INDIRECT, SPECIAL, PUNITIVE, CONSEQUENTIAL (INCLUDING LOST PROFITS) OR ANY OTHER DAMAGES EVEN IF NOTIFIED OF THE POSSIBILITY OF SUCH DAMAGES. The foregoing shal

About MSCI ESG Research Products and Services

MSCI ESG Research products and services are provided by MSCI ESG Research LLC, and are designed to provide in-depth research, ratings and analysis of environmental, social and governance-related business practices to companies worldwide. ESG ratings, data and analysis from MSCI ESG Research LLC. are also used in the construction of the MSCI ESG Indexes. MSCI ESG Research LLC is a Registered Investment Adviser under the Investment Advisers Act of 1940 and a subsidiary of MSCI Inc.

About MSCI ESG Research Products and Services

MSCI is a leading provider of critical decision support tools and services for the global investment community. With over 45 years of expertise in research, data and technology, we power better investment decisions by enabling clients to understand and analyze key drivers of risk and return and confidently build more effective portfolios. We create industry-leading research-enhanced solutions that clients use to gain insight into and improve transparency across the investment process.

To learn more, please visit www.msci.com.



esgclientservice@msci.com

Americas

+ 1 212 804 5299

Europe, Middle East & Africa

+ 44 20 7618 2510

Asia Pacific

+612 9033 9339

About MSCI ESG research products and services

MSCI ESG Research products and services are provided by MSCI ESG Research LLC, and are designed to provide in-depth research, ratings and analysis of environmental, social and governance-related business practices to companies worldwide. ESG ratings, data and analysis from MSCI ESG Research LLC. are also used in the construction of the MSCI ESG Indexes. MSCI ESG Research LLC is a Registered Investment Adviser under the Investment Advisers Act of 1940 and a subsidiary of MSCI Inc.

About MSCI

MSCI is a leading provider of critical decision support tools and services for the global investment community. With over 45 years of expertise in research, data and technology, we power better investment decisions by enabling clients to understand and analyze key drivers of risk and return and confidently build more effective portfolios. We create industry-leading researchenhanced solutions that clients use to gain insight into and improve transparency across the investment process.

To learn more, please visit www.msci.com.